SA-WFS131BYRDF1B-SW

WAVESENSE FOR WATER CLOSET CISTERN

PRODUCT FEATURES

- Touch-free flushing via hand-wave activation with LED indication for optimum personal hygiene
- Water-saving dual flushing system
- Durable polymer flush valve suitable for seawater application
- Wave sensor actuation installation on water tank cover only

PRODUCT SPECIFICATION

- Dimension
- :Ø49mm

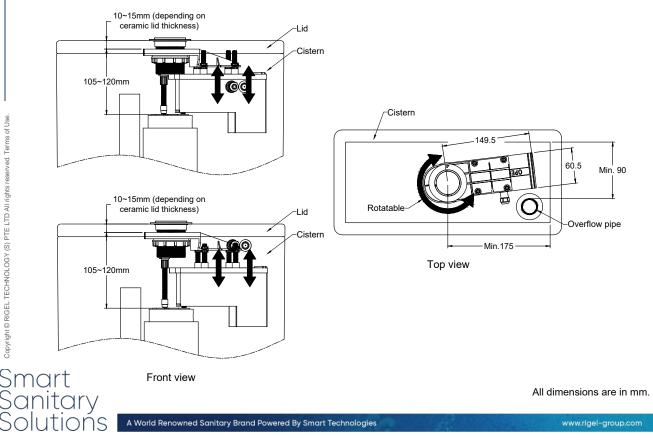
: ABS

- Opening hole (WC Lid) : Ø45-Ø52mm
- Material Finishing
- : Black
- Power input
- Typical sensing range
- : 4x AA Battery : 40-100mm



ľ

TECHNICAL DRAWING



DISCLAIMER: While every effort has been made to ensure factual accuracy, the information presented is subject to changes due to requirements in different sites, markets and/or countries. Rigel reserves the right to make the necessary amendments at any time without prior notice.

Rev 1.0 Date

rigel

R-ISWC6168S12

Integrated Smart Water Closet

PRODUCT FEATURES

- Rear wash
- · Feminine wash
- Rear massage
- Warm -air drying
- Strong soft massage
- Moving massage
- Adjustable water temperature

- Power outage flushing
- Soft light

•

•

- Electrical leaking protection
- Remote control operation
- Adjustable wind temperature
- Adjustable seat temperature
- Self cleaning nozzle

PRODUCT SPECIFICATIONS

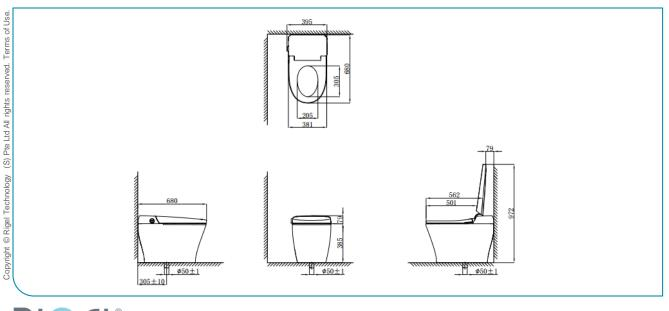
- Dimension
- : 680 (L) x 395 (W) x 464 (H) mm : AC220V 50Hz
- Rated voltage
 - Drainage pit distance
- Heating
- : 300mm : Thankless







TECHNICAL DRAWING







Ľ

DISCLAIMER: While every effort has been made to ensure factual accuracy, the information presented is subject to changes due to requirements in different sites, markets and/or countries. Rigel reserves the right to make the necessary amendments at any time without prior notice.

RIGEL

RL-WC9030F-U

Closed Coupled Water Closet

PRODUCT FEATURES

- Closed coupled low capacity dual flushing system water closet
- Dual Flush system to allow option for appropriate water usage
- Chrome plated push type button
- Universal height
- Fully glazed trap-way
- In-tank conceal ball valve design

FLUSHING TYPE

WhirlWash Flushing •

PRODUCT SPECIFICATIONS

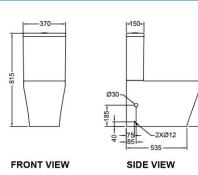
- Dimension
- : 650 (L) x 370 (W) x 815 (H) mm
- Rough-in
- : P-Trap 185mm
- : S-Trap 150-250mm
- Material : Vitreous China
- Water Supply Connection : G 1/2"
- Minimum Water Pressure : 55 kPa
- : FT-SC0121PS (PP) Seat and Cover

DISCHARGE VOLUME

- Full Flush
- Reduced Flush
- : 4.5 6 Litre per flush : 3.0 Litre per flush



TECHNICAL DRAWING







TOP VIEW



DISCLAIMER: While every effort has been made to ensure factual accuracy, the information presented is subject to changes due to requirements in different sites, markets and/or countries. Rigel reserves the right to make the necessary amendments at any time without prior notice.

740-

85-

FRONT VIEW

INSTALLATION DETAILS

100

Ø100

150-250

220-

SIDE VIEW



WO5387S

Water Closet, One Piece

PRODUCT FEATURES

- Dual Flush system to allow option for appropriate water usage •
- Compact and space-saving
- ZeroRim design that prevents dirt accumulation
- Chrome plated push type button
- Universal height
- Fully glazed trap-way

PRODUCT SPECIFICATIONS

- Dimensions
- : 620(L) x 370(W) x 730(H)mm

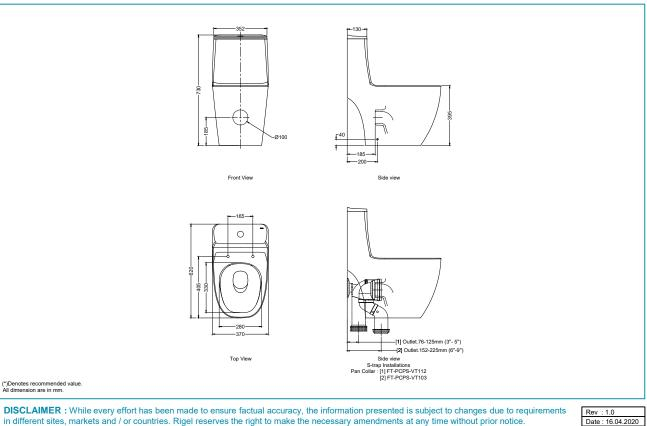
: 152 - 225mm (FT-PCPS-VT103)

- Material
- : Vitreous China : 76 - 125mm (FT-PCPS-VT112)
- Rough-in (S-Trap)

Inlet connection

- Flushing type
- : Wash down : G1/2"
- Minimum water pressure : 55 kPa
- Trap seal
- : Min. 50mm
- Seat & Cover
- Discharge volume
- : FT-SC5387US : Full flush : 4.5 - 6.0Litre / per flush
- Reduced flush : 3.0Litre / per flush

TECHNICAL DRAWING





WO8007S



One Piece Water Closet Suite, S-Trap, ZeroRim

PRODUCT FEATURES

- One-piece low capacity dual flushing system water closet
- Dual Flush system to allow option for appropriate water usage
- ZeroRim design that prevents dirt accumulation
- Chrome plated push type button
- Universal height
- Fully glazed trap-way
- Easy maintenance

PRODUCT SPECIFICATIONS

- Dimensions
- : 705(L) x 365(W) x 760(H)mm

: 76 - 152mm (FT-PCPS-VT112)

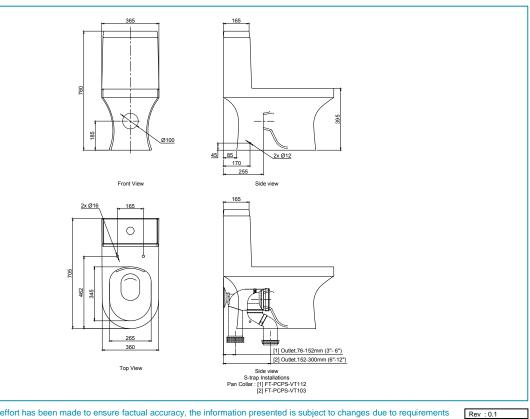
- Material
- : Vitreous China
- Rough-in (S-Trap)

Inlet connection

- : 152 300mm (FT-PCPS-VT103) : Wash down
- Flushing type
- : G1/2"
- Minimum water pressure : 55 kPa
- Seat & Cover
- Discharge volume
- : FT-SC0234PS (Default)
- : Full flush : 4.5 6.0Litre / per flush : Reduced flush : 3.0Litre / per flush

TECHNICAL DRAWING

Copyright © Rigel Technology (S) Pte Ltd All rights reserved



DISCLAIMER : While every effort has been made to ensure factual accuracy, the information presented is subject to changes due to requirements in different sites, markets and / or countries. Rigel reserves the right to make the necessary amendments at any time without prior notice.

Date : 31.10.2019



RL-WO9030F-U

One-Piece Water Closet

PRODUCT FEATURES

- One-piece low capacity dual flushing system water closet
- Dual flush system to allow option for appropriate water usage
- Chrome plated push type button
- Universal height
- Fully glazed trap-way
- In-tank conceal ball valve design
- · Rimless design that prevents dirt accumulation
- Easy maintenance

FLUSHING TYPE

• WhirlWash Flushing – Improved flushing efficiency

PRODUCT SPECIFICATIONS

- Dimension
- : 650 (L) x 370 (W) x 815 (H) mm
- Rough-in
- : P-Trap 185mm : S-Trap 150-255mm

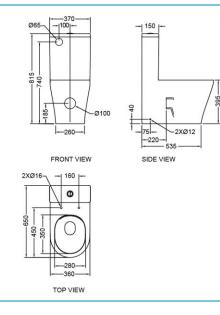
: Vitreous China

- Material
 - Water Supply Connection : G 1/2"
- Minimum Water Pressure : 55 kPa
- Seat and Cover : FT-SC0121PS (PP)

DISCHARGE VOLUME

- Full Flush
- Reduced Flush
- : 4.5 6 Litre per flush : 3.0 Litre per flush

TECHNICAL DRAWING

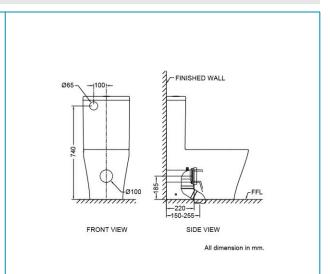








INSTALLATION DETAILS





RIGEL[®] green restroom Specialist

WC8056F-HKM

Closed Coupled Water Closet

Product Features

- Whirl+ (Double vortex flushing with maximum water efficiency)
- Closed coupled low capacity dual flushing system water closet
- Dual flush system to allow option for appropriate water usage
- Chrome plated push type button
- Easy installation and maintenance
- Rimless design that prevents dirt accumulation

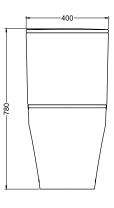
Product Specification

- Dimension
- : 680(L) x 400(W) x 780(H)mm
- Material
- : Vitreous China

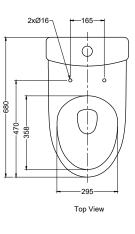
: 76 - 300mm (3-12")

- Rough in (S-Trap)Rough in (P-Trap)
- : 185mm
- Flushing type
- Water inlet
- Discharge volume
- : Wash down (Whirl +) : Bottom side inlet (G1/2")
- : 6.0 Litres/ full flush
 - : 4.5 Litres/ reduced flush

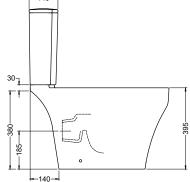
Technical Drawing











Side view

DISCLAIMER : While every effort has been made to ensure factual accuracy, the information presented is subject to changes due to requirements in different sites, markets and / or countries. Rigel reserves the right to make the necessary amendments at any time without prior notice.

Copyright @ Rigel Technology (S) Pte Ltd All rights reserved.

RIGEL smart sanitary solution

WC9120F

Closed Coupled Zero Rim Water Closet

PRODUCT FEATURES

- Closed Coupled Low Capacity dual flushing system water closet
- Dual Flush system to allow option for appropriate water usage
- Zero Rim design that prevent dirt accumulation
- Chrome plated push type button
- Universal height
- Fully glazed trap-way

FLUSH TYPE

Wash Down

PRODUCT SPECIFICATIONS

Dimension

Material

:Á600 (L) x 365 (W) x 785 (H) mmÁ

Rough-in

: P-Trap 185mm

- : S-Trap 75-200mm : Vitreous China
- Water Supply Connection : G1/2"
- Minimum Water Pressure : 55 kPa
- Seat and cover : FT-SC9120US

DISCHARGE VOLUME

- Full Flush
- : 4.5 6.0 Litre per flush : 3.0 Litre per flush
- Reduced Flush : 3.

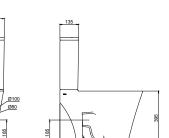


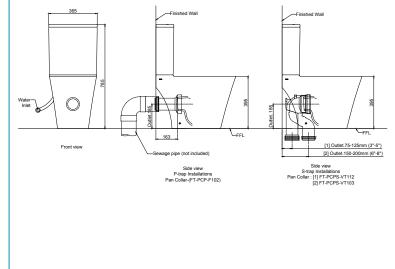


TECHNICAL DRAWING

INSTALLATION DETAILS









355 Top viev

DISCLAIMER: While every effort has been made to ensure factual accuracy, the information presented is subject to changes due to requirements in different sites, markets and/or countries. Rigel reserves the right to make the necessary amendments at any time without prior notice.

Rev : 0.3 Date : 26.08.2019

WO9030FA

One-Piece Water Closet

PRODUCT FEATURES

- One-piece low capacity dual flushing system water closet
- Dual flush system to allow option for appropriate water usage
- Chrome plated push type button
- Universal height
- Fully glazed trap-way
- In-tank conceal ball valve design
- Rimless design that prevents dirt accumulation
- Easy maintenance

FLUSHING TYPE

WhirlWash Flushing - Improved flushing efficiency

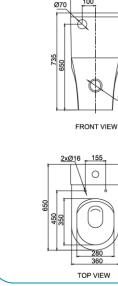
PRODUCT SPECIFICATIONS

- Dimension
- : 650 (L) x 375 (W) x 735 (H) mm
- Rough-in
- : P-Trap 185mm : S-Trap 150-250mm
- Material
 - : Vitreous China Water Supply Connection : G 1/2"
- Minimum Water Pressure : 55 kPa
- Seat and Cover : FT-SC0121PS (PP)

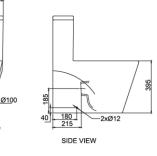
DISCHARGE VOLUME

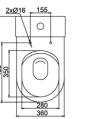
- Full Flush
- **Reduced Flush**
- : 4.5 6 Litre per flush : 3.0 Litre per flush

TECHNICAL DRAWING



Copyright @ Rigel Technology (S) Pte Ltd All rights reserved. Terms of Use





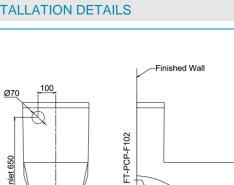
TOP VIEW



DISCLAIMER: While every effort has been made to ensure factual accuracy, the information presented is subject to changes due to requirements in different sites, markets and/or countries. Rigel reserves the right to make the necessary amendments at any time without prior notice.

FRONT VIEW





outlet 185

40

180

150 - 250

FFI

-2xØ12

SIDE VIEW

FT-PCPS-VT103







OPTIONAL FEATURE:

INSTALLATION DETAILS

R-W01201S12

One Piece Water Closet

PRODUCT FEATURES

- One-piece low capacity dual flushing system water closet
- Dual Flush system to allow option for appropriate water usage
- Chrome plated push type button
- Universal height
- Fully glazed trap-way

FLUSHING TYPE

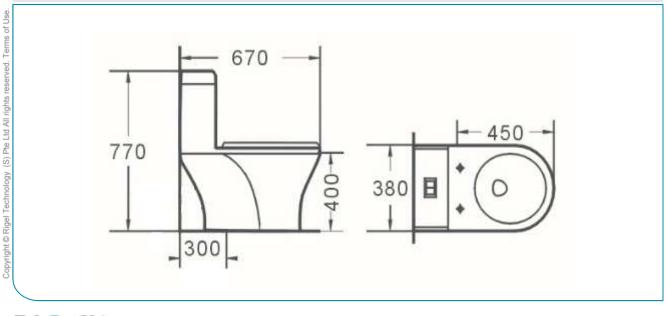
• Wash down

FLUSHING TYPE

- Dimension
- : 670 (L) x 380 (W) x 770 (H) mm
- MaterialRough In
- : Vitreous China : S-trap, 300mm Roughing-in
- DISCHARGE VOLUME
- Full Flush
- Reduced Flush
- : 4.5 6 liter per flush
- : 3.0 Liter per flush



TECHNICAL DRAWING







<u>R-WC1211S10</u>

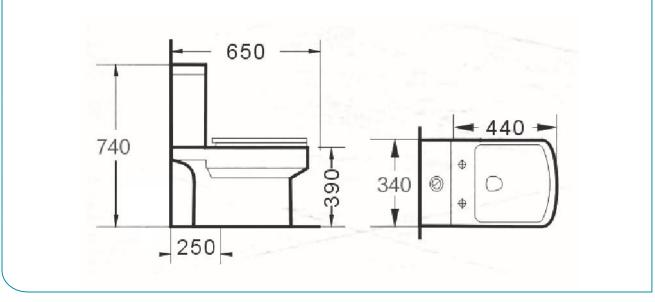
Water Closet

PRODUCT SPECIFICATIONS

- Dimension : 650 (L) x 340 (W) x 740 (H) mm
- Material : Vitreous China
- Rough-in : S-trap, 250mm Roughing-in



TECHNICAL DRAWING



DISCLAIMER: While every effort has been made to ensure factual accuracy, the information presented is subject to changes due to requirements in different sites, markets and/or countries. Rigel reserves the right to make the necessary amendments at any time without prior notice.





RIGEL

LR8810

Semi-Recessed Lavatory

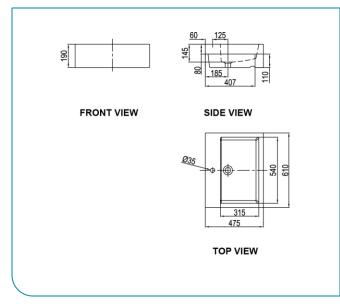
PRODUCT FEATURES

- High gloss surface finishing
- Easy to clean surface profile

PRODUCT SPECIFICATIONS

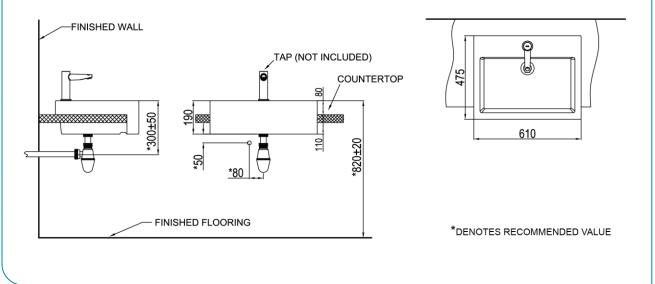
- Dimension: 610 (L) x 475 (W) x 190 (H) mm
- Capacity: 12.0 Litre
- Material: Vitreous China

TECHNICAL DRAWING





INSTALLATION DETAILS



DISCLAIMER: While every effort has been made to ensure factual accuracy, the information presented is subject to changes due to requirements in different sites, markets and/or countries. Rigel reserves the right to make the necessary amendments at any time without prior notice.



Copyright @ Rigel Technology (S) Pte Ltd All rights reserved. Terms of Use.



RIGEL INNOVATION CENTRE | No. 20 Changi Business Park Central 2 Singapore 486031 T : (65) 6812 6288 F : (65) 6812 6388 M : sales@rigel.com.sg www.rigel.com.sg

LS3000

Sit-On Lavatory

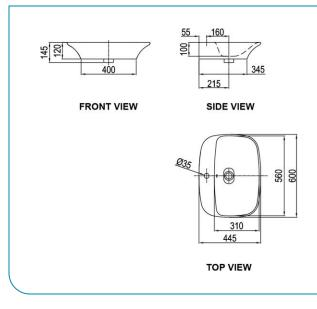
PRODUCT FEATURES

- High gloss surface finishing
- Easy to clean surface profile

PRODUCT SPECIFICATIONS

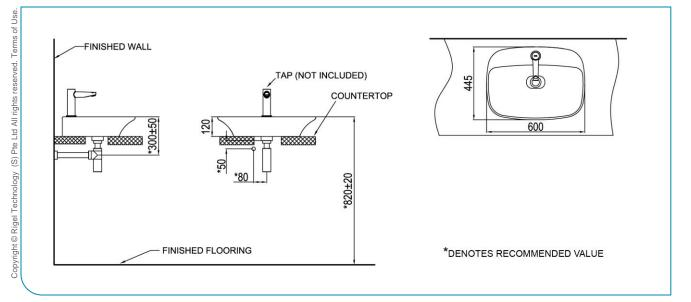
- Dimension: 600 (L) x 445 (W) x 145 (H) mm
- Capacity: 6.7 Litre
- Material: Vitreous China

TECHNICAL DRAWING





INSTALLATION DETAILS







LS5011

Sit-On Lavatory

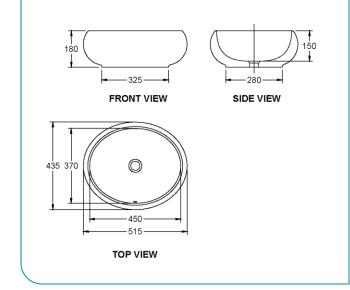
PRODUCT FEATURES

- High gloss surface finishing
- Easy to clean surface profile

PRODUCT SPECIFICATIONS

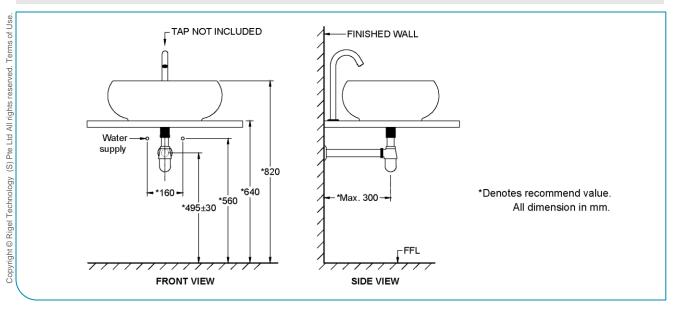
- Dimension: 515 (L) x 435 (W) x 180 (H) mm
- Capacity: 6.5 Litre
- Material: Vitreous China

TECHNICAL DRAWING





INSTALLATION DETAILS







LV8025

Vanity Top Lavatory

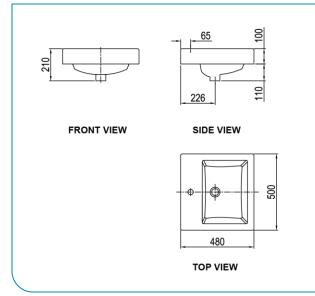
PRODUCT FEATURES

- High gloss surface finishing
- Easy to clean surface profile

PRODUCT SPECIFICATIONS

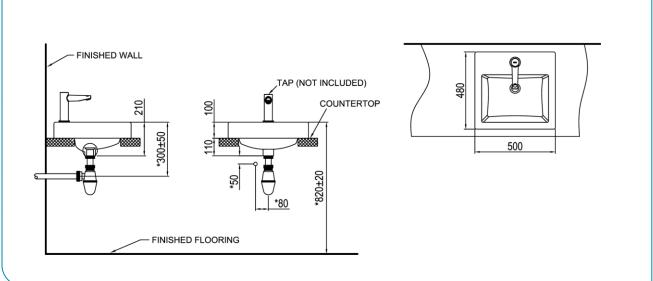
- Dimension: 500 (L) x 480 (W) x 210 (H) mm
- Material: Vitreous China

TECHNICAL DRAWING





INSTALLATION DETAILS





Copyright @ Rigel Technology (S) Pte Ltd All rights reserved. Terms of Use.



LS8091

Lavatory, Sit-On

PRODUCT FEATURES

- High gloss surface finishing
- Easy to clean surface profile



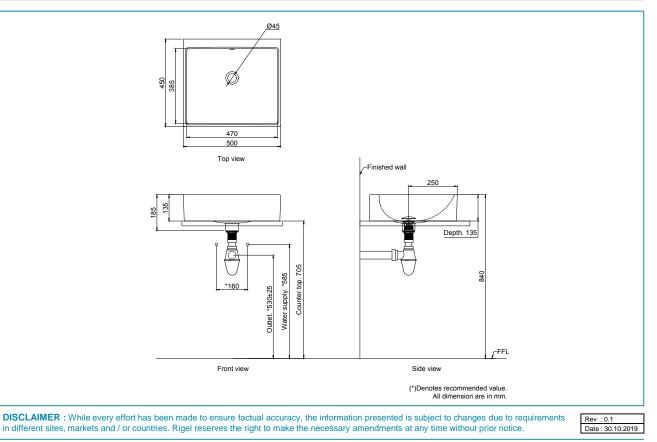
PRODUCT SPECIFICATIONS

- Dimensions
- : 500(L) x 450(W) x 185(H)mm
- Material

Copyright © Rigel Technology (S) Pte Ltd All rights reserved.

: Vitreous China

TECHNICAL DRAWING



R-LV3001

Vanity Top Lavatory

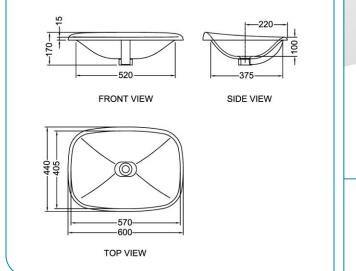
PRODUCT FEATURES

- High gloss surface finishing
- Easy to clean surface profile

PRODUCT SPECIFICATIONS

- Dimension: 600 (L) x 440 (W) x 170 (H) mm
- Capacity: 7.6 Litre
- Material: Vitreous China

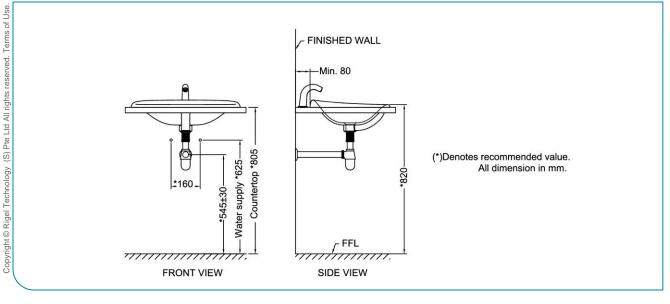
TECHNICAL DRAWING







INSTALLATION DETAILS



RIGe



R-LR5055

Semi-Recessed Lavatory

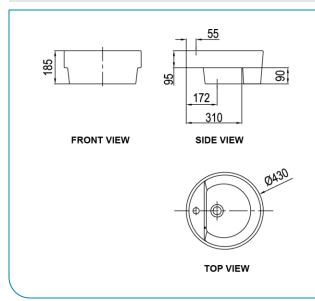
PRODUCT FEATURES

- High gloss surface finishing
- Easy to clean surface profile

PRODUCT SPECIFICATIONS

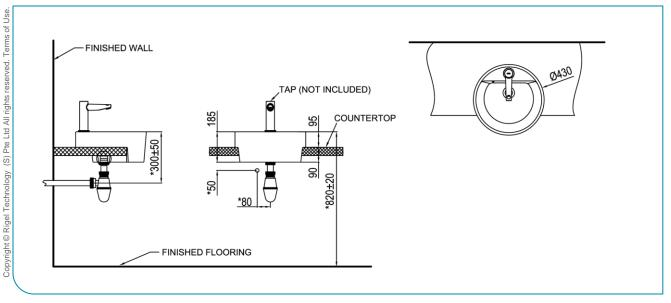
- Dimension: 430 (L) x 430 (W) x 185 (H) mm
- Material: Vitreous China

TECHNICAL DRAWING





INSTALLATION DETAILS







LS7491

Sit-On Lavatory

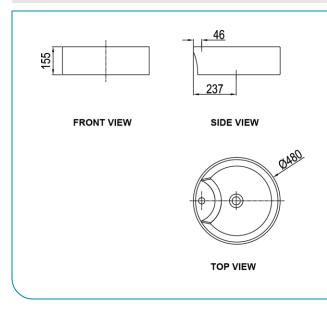
PRODUCT FEATURES

- High gloss surface finishing
- Easy to clean surface profile

PRODUCT SPECIFICATIONS

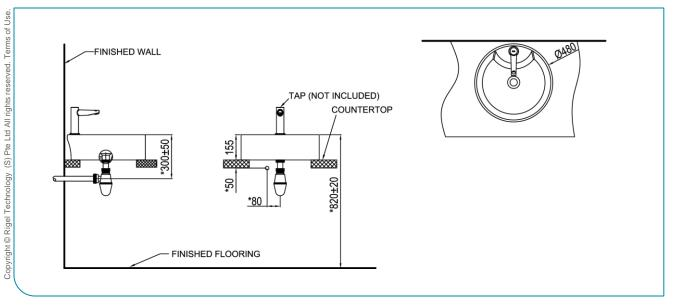
- Dimension: 480 (L) x 480 (W) x 155 (H) mm
- Material: Vitreous China

TECHNICAL DRAWING





INSTALLATION DETAILS







MXSC8709D



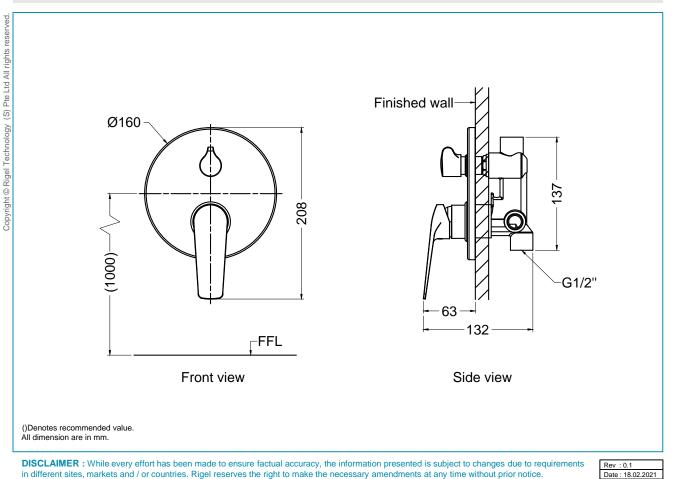
Concealed Shower Mixer With Diverter

PRODUCT SPECIFICATIONS

- Dimension
- : 208(L) x 160(W) x 63(H)mm
- Material
- : Brass : Chrome
- FinishingWater flow rate
- : Nominal 5.0 Litre/ min



TECHNICAL DRAWING



MXSE8703



Wall Mounted Shower Mixer

PRODUCT SPECIFICATIONS

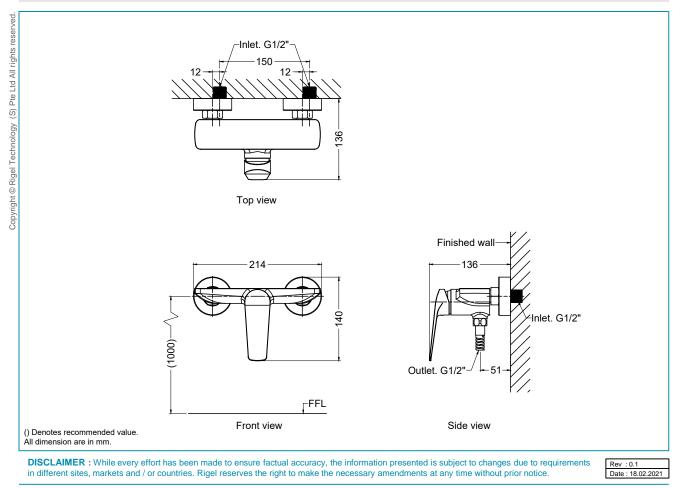
- Dimension
- : 214(L) x 136(W) x 140(H)mm
- Material
- : Chrome

: Brass

- FinishingWater flow rate
- : Nominal 5.0 Litres/ min



TECHNICAL DRAWING



R-MXTE8702D-BM



Wall Mounted Bath and Shower Mixer

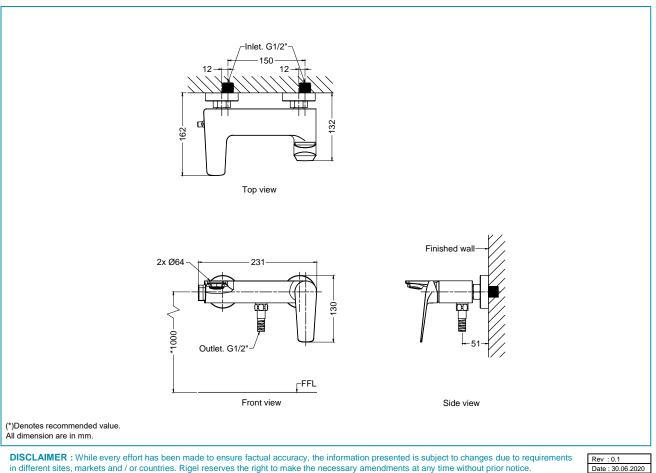
PRODUCT SPECIFICATIONS

- Dimensions
 - Material 130(H)mm : Brass
- Finishing
- : Matte black

: 231(L) x 162(W) x



TECHNICAL DRAWING



Copyright © Rigel Technology (S) Pte Ltd All rights reserved.

R-MXTE8705AT



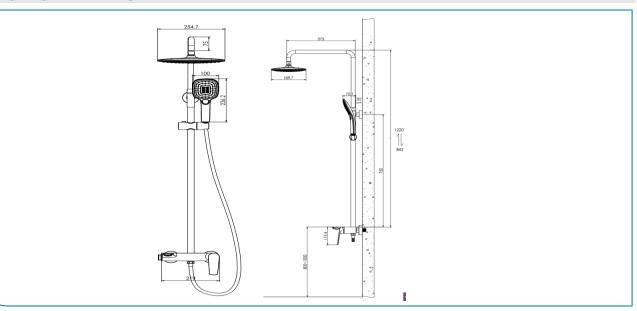
Wall Mounted Shower Set

PRODUCT SPECIFICATION

- Dimension
- : 375 (L) x 219 (W) x 1220(H) mm
- Material
- : Brass Chrome



TECHNICAL DRAWING





R-MXTE8705AT-BM



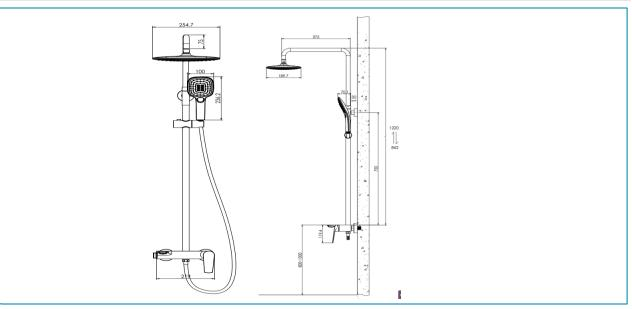
Wall Mounted Shower Set

PRODUCT SPECIFICATION

- Dimension
- : 375 (L) x 219 (W) x 1220(H) mm
- Material
- : Brass Chrome



TECHNICAL DRAWING





TSME0507B

Thermostatic Rain Shower Set

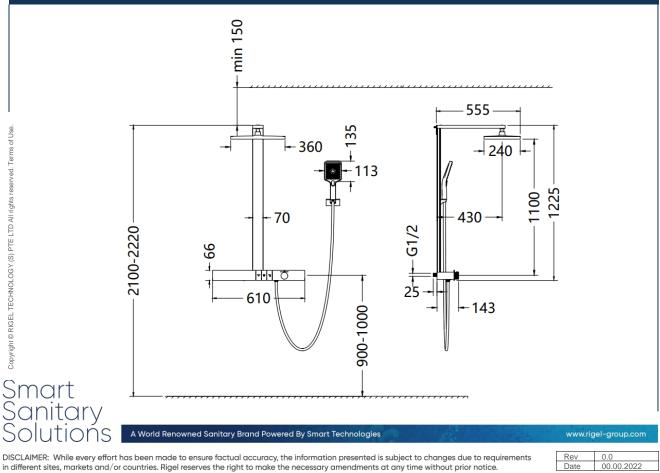
PRODUCT SPECIFICATION

- Dimension
- Material
- Finishing

- : 610 (L) x 555 (W) x 1225 (H) mm
- : Brass
- : Chrome



TECHNICAL DRAWING



RIGEL TECHNOLOGY (S) PTE LTD | Rigel Innovation Centre, 20 Changi Business Park Central 2, Singapore 486031 • Tel :+65 6812 6288 • Fax :+65 6812 6288 • Email: sales@rigel-group.com

FT-SCBD0107PS

Bidet Seat & Cover

Product Features

- Super slim design
- Rear and feminine wash bidet function
- Anti-bacterial self-cleaning nozzle
- · Rotatable side lever to adjust bidet washing mode and water pressure
- · Manual operation that requires no battery/electrical power
- Quiet soft-closing seat & cover
- Universal hinge for flexible water closet compatibility
- Easy and secure installation
- Easy removal by quick-release button

Product Specification

- Dimensions : 500(L) x 370(W) x 62(H)mm
- Material
- : PP : 0.35 – 1.8L/min
- Water flow
- Operating water pressure : Above 0.07MPa (dynamic)
- Flexible hose length : 580mm



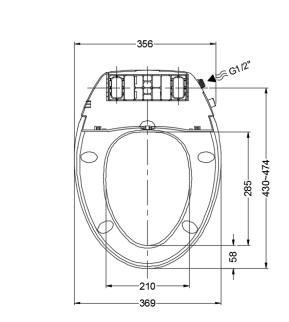
Technical Drawing

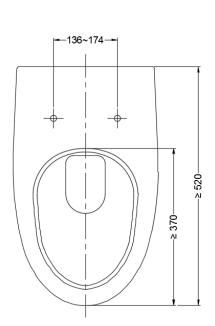
62

5

0.3 21.01.2021

200





Rev

Date



FT-SCBD1002PS

Bidet Seat & Cover

Product Features

- Rear and feminine wash bidet function
- Anti-bacterial self-cleaning nozzle
- Rotatable side lever to adjust bidet washing mode and water pressure
- Manual operation that requires no battery/electrical power
- Quiet soft-closing seat & cover
- Universal hinge for flexible water closet compatibility
- Easy and secure installation
- Easy removal by quick-release button

Product Specification

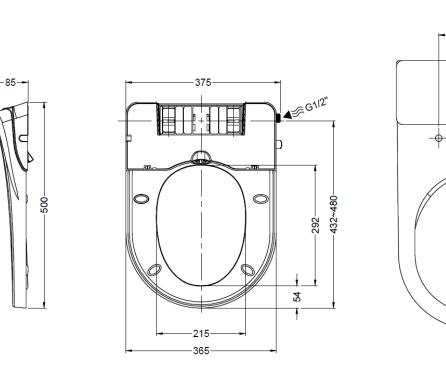
Dimensions

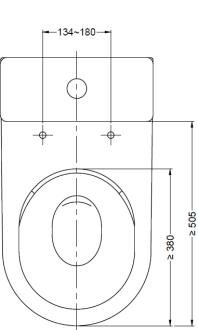
: 500(L) x 375(W) x 85(H)mm

- Material : PP
- Water flow : 0.35 1.8L/min
- Operating water pressure : Above 0.07MPa (dynamic)
- Flexible hose length : 600mm



Technical Drawing





Copyright © Rigel Technology (S) Pte Ltd All rights reserved.

Rev Date

21.01.2021

